# GRI content index

Ernst & Young has audited Group financial statements and Company financial statements, as well as sections Social performance, Environmental performance and Sustainability statements. Where in the table cross-reference is made to these parts, the information is included in the scope of one of these audits. For the other information in the report, Ernst & Young has assessed whether this information is consistent with the information in the aforementioned parts. Where there is no cross-reference to a section in the Report, assurance is not applicable. Please refer to Independent auditor's reportand Assurance report of the independent auditor.

In the table below, reference is made to the integrated financial, social and environmental annual report 2017 of Royal Philips. The full report can be downloaded at https://www.results.philips.com#!/downloads.

profile disclosure	description	cross-reference
GRI 102: General Disclosures		
Organizational profile		
102-1	Name of the organization	See section 10 Corporate governance
102-2	Activities, brands, products, and services	See section Creating value for our stakeholders See section 4.1.1 About Personal Health businesses See section 4.1.2 2017 business highlights See section 4.2.1 About Diagnosis & Treatment businesses See section 4.2.2 2017 business highlights See section 4.3.1 About Connected Care & Health Informatics businesses See section 4.3.2 2017 business highlights See section 4.3.2 2017 business highlights See section 4.4.1 About HealthTech Other See section 4.4.2 2017 business highlights Philips did not sell any banned or disputed products in 2017.
102-3	Location of headquarters	See section 10.5 Investor Relations - "Corporate seat and head office"
102-4	Location of operations	See section 4 Segment performance See section 11.9.2 Information by segment and main country See section 11.9.5 Interests in entities - "Interests in group companies"
102-5	Ownership and legal form	See section 10 Corporate governance - "Corporate governance of the Philips Group - Introduction"
102-6	Markets served	See section Our 2017 performance at a glance See section 3.2.1 Improving people's lives - "Lives Improved per market" See section 4 Making the world healthier and more sustainable See section 4.1 About Personal Health businesses See section 4.2.1 About Diagnosis & Treatment businesses See section 4.3.1 About Connected Care & Health Informatics businesses See section 4.4.1 About HealthTech Other
102-7	Scale of the organization	See section Our 2017 performance at a glance See section 4 Segment performance See section 11.9.2 Information by segment and main country See section 11.9.5 Interests in entities See section 11.9.6 Income from operations See section 11.9.17 Equity See section 11.9.18 Debt
102-8	Information on employees and other workers	See section 3.2.3 Inclusion & Diversity See section 3.2.4 Culture of Performance See section 3.2.6 Employment See section 11.9.6 Income from operations - "Employee benefit expenses" and "Employees" See the graphs at the end of this GRI SRS table.
102-9	Supply chain	See section 3.2.11 Supplier sustainability See section 6.4 Operational risks See section 13.3.9 Supplier indicators Philips supplier sustainability website
102-10	Significant changes to the organization and its supply chain	See section 3.1.2 Results of operations - "Discontinued operations" See section 3.1.5 Restructuring and acquisition-related charges and goodwill impairment charges See section 3.1.6 Acquisitions and divestments See section 3.1.7 Changes in cash and cash equivalents, including cash flows See section 11.7 Consolidated statements of cash flows See section 11.7 Consolidated statements of cash flows See section 11.9.3 Discontinued operations and assets classified as held for sale See section 11.9.4 Acquisitions and divestments See section 13.9.4 Acquisitions and divestments See section 13.9 Supplier indicators
102-11	Precautionary Principle or approach	See section 3.4 Our commitment to Quality See section 6.1 Our approach to risk management See section 10.1 Board of Management and Executive Committee See section 13.4.2 Biodiversity
102-12	External initiatives	See section 13 Sustainability statements See section 13.3.8 Stakeholder Engagement See section 13.3.9 Supplier indicators
102-13	Membership of associations	See section 13 Sustainability statements See section 13.3.8 Stakeholder Engagement See section 13.3.9 Supplier indicators

Strategy			
	102-14	Statement from senior decision-maker	See section 1 Message from the CEO
	102-15	Key impacts, risks, and opportunities	See section 1 Message from the CEO See section 4 Segment performance See section 6 Risk management
Ethics and int			
	102-16	Values, principles, standards, and norms of behavior	See section 3.2.4 Culture of Performance See section 3.2.8 General Business Principles See section 6.1 Our approach to risk management
	102-17	Mechanisms for advice and concerns about ethics	See section 3.2.8 General Business Principles See section 13.3.6 General Business Principles
Governance			
	102-18	Governance structure	See section 10 Corporate governance See section 10.1 Board of Management and Executive Committee See section 10.2 Supervisory Board See section 13.1.9 Sustainability governance
	102-19	Delegating authority	See section 10 Corporate governance See section 10.1 Board of Management and Executive Committee See section 10.2 Supervisory Board See section 13.1.9 Sustainability governance
	102-20	Executive-level responsibility for economic, environmental, and social topics	See section 7 Management See section 10.1 Board of Management and Executive Committee See section 10.2 Supervisory Board See section 13.1.9 Sustainability governance
	102-21	Consulting stakeholders on economic, environmental, and social topics	See section 3.2.10 Working with stakeholders See section 10.5 Investor Relations See section 13.1.2 Stakeholders See section 13.1.4 Material topics and our focus See section 13.3.8 Stakeholder Engagement See section 13.5 Assurance report of the independent auditor - "Evaluation of the results of the stakeholders' dialogue" See section 15.6 Investor contact
	102-22	Composition of the highest governance body and its committees	See section 7 Management See section 8 Supervisory Board See section 9 Supervisory Board report See section 9.1 Report of the Corporate Governance and Nomination & Selection Committee See section 10.1 Board of Management and Executive Committee See section 10.2 Supervisory Board
	102-23	Chair of the highest governance body	See section 10.1 Board of Management and Executive Committee
	102-24	Nominating and selecting the highest governance body	See section 9 Supervisory Board report See section 9.1 Report of the Corporate Governance and Nomination & Selection Committee See section 10.1 Board of Management and Executive Committee See section 10.2 Supervisory Board
	102-25	Conflicts of interest	See section 10.1 Board of Management and Executive Committee See section 10.2 Supervisory Board
	102-26	Role of highest governance body in setting purpose, values, and strategy	See section 9 Supervisory Board report See section 10.1 Board of Management and Executive Committee See section 10.2 Supervisory Board See section 10.3 General Meeting of Shareholders See section 13.1.9 Sustainability governance
	102-27	Collective knowledge of highest governance body	See section 9 Supervisory Board report See section 10.1 Board of Management and Executive Committee See section 10.2 Supervisory Board
	102-28	Evaluating the highest governance body's performance	See section 6.1 Our approach to risk management See section 9 Supervisory Board report See section 9.1 Report of the Corporate Governance and Nomination & Selection Committee See section 10.1 Board of Management and Executive Committee See section 10.2 Supervisory Board See section 13.1.9 Sustainability governance
	102-29	Identifying and managing economic, environmental, and social impacts	See section 6.1 Our approach to risk management See section 9 Supervisory Board report See section 10.1 Board of Management and Executive Committee See section 10.2 Supervisory Board See section 13.1.2 Stakeholders
	102-30	Effectiveness of risk management processes	See section 6.1 Our approach to risk management See section 9.3 Report of the Audit Committee See section 10.1 Board of Management and Executive Committee

			See section 13.1.9 Sustainability governance
	102-31	Review of economic, environmental, and social topics	See section 6.1 Our approach to risk management See section 9.3 Report of the Audit Committee See section 10.1 Board of Management and Executive Committee See section 13.1.9 Sustainability governance
	102-32	Highest governance body's role in	See section 9 Supervisory Board report
	102, 22	sustainability reporting	See section 13.1.9 Sustainability governance
	102-33	Communicating critical concerns	See section 3.2.8 General Business Principles See section 6.1 Our approach to risk management See section 10.1 Board of Management and Executive Committee
	102-34	Nature and total number of critical concerns	See section 13.3.6 General Business Principles
	102-35	Remuneration policies	See section 9.2.1 Remuneration policy
	102-36	Process for determining remuneration	See section 9.2 Report of the Remuneration Committee See section 10.1 Board of Management and Executive Committee- "Amount and composition of the remuneration of the Board of Management" See section 11.9.27 Information on remuneration
	102-37	Stakeholders' involvement in remuneration	See section 9.2 Report of the Remuneration Committee See section 10.1 Board of Management and Executive Committee- "Amount and composition of the remuneration of the Board of Management" See section 8 Supervisory Board See section 10.3 General Meeting of Shareholders See section 10.4 Meeting logistics and other information
	102-38	Annual total compensation ratio	See section 9.2.4 2017 Internal pay ratios
	102-39	Percentage increase in annual total compensation ratio	See section 9.2.4 2017 Internal pay ratios
akeholder e	engagement		
	102-40	List of stakeholder groups	See section 13.1.2 Stakeholders
	102-41	Collective bargaining agreements	For all Philips businesses, guidance is applicable regarding collective bargaining agreements (see General Business Principles). The actual percentage of employees covered by collective bargaining agreements is managed and monitored at local level. Philips considers this percentage on consolidated level not relevant.
	102-42	Identifying and selecting stakeholders	See section 3.2.10 Working with stakeholders See section 13.1.2 Stakeholders
	102-43	Approach to stakeholder engagement	See section 13.1.2 Stakeholders See section 13.1.4 Material topics and our focus
	102-44	Key topics and concerns raised	See section 3.2.10 Working with stakeholders See section 13.1.2 Stakeholders See section 13.3.8 Stakeholder Engagement
eporting pra	actice		
	102-45	Entities included in the consolidated financial statements	See section 4 Segment performance See section 11.9.2 Information by segment and main country See section 11.9.5 Interests in entities
	102-46	Defining report content and topic Boundaries	See section 13.1 Approach to sustainability reporting
	102-47	List of material topics	See section 13.1.4 Material topics and our focus
	102-48	Restatements of information	See section 3.3.3 Sustainable Operations See section 13.4.3 Sustainable Operations See section 13.1.7 Comparability and completeness
	102-49	Changes in reporting	See section 13.1 Approach to sustainability reporting
	102-50	Reporting period	January - December 2017
	102-51	Date of most recent report	February 2017
	102-52	Reporting cycle	Yearly
	102-53	Contact point for questions regarding the report	See section 15.6 Investor contact
	102-54	Claims of reporting in accordance with the GRI Standards	This report has been prepared in accordance with the GRI Standards: comprehensive option.
	102-55	GRI content index	See section GRI Sustainability Reporting Standards
	102-56	External assurance	See section 3.3 Environmental performance See section 9.3 Report of the Audit Committee See section 10.4 Meeting logistics and other information - "Internal controls and disclosure policies" and "Auditor information" See section 11.2 [To be updated] Report of the independent auditor See section 11.3 Independent auditors' report on internal control over financial reporting See section 13.110 External assurance

See section 13.1.10 External assurance

See section 13.5 Assurance report of the independent auditor

	profile disclosure	description	cross-reference
Employee He	alth and Safety		
GRI 403: Occ	upational Health	n and Safety	
	403	Management approach disclosures	See section 13.1.4 Material topics and our focus See section 13.1.8 Data definitions and scope
	403-1	Workers representation in formal joint management–worker health and safety committees	See section 13.3.7 Health and Safety performance On segment level, different initiatives exist to help decrease the number and severeness of Lost Workday Injury cases. The percentage of total workforce represented is managed and monitored at local levels. Philips considers this data on consolidated level not relevant.
	403-2	Types of injury and rates of injury, occupational diseases, lost days, and absenteeism, and number of work- related fatalities	See section 3.2.9 Health and Safety See section 13.1.8 Data definitions and scope See section 13.3.7 Health and Safety performance See section 14 Five-year overview- "Sustainability" On site level, insight exist in gender specific information. Philips considers this data on consolidated level not relevant.
	403-3	Workers with high incidence or high risk of diseases related to their occupation	See section 13.3.7 Health and Safety performance
	403-4	Health and safety topics covered in formal agreements with trade unions	See General business principles The content of formal agreements with trade unions varies per country. The inclusion of Health and Safety topics in these agreements is monitored locally and not considered relevant to be reported on Group level.
Product resp	onsibility and re	gulation	
GRI 416: Cust	omer Health and	d Safety	
	416	Management approach disclosures	See section 3.4 Our commitment to Quality See section 13.1.4 Material topics and our focus See section 13.1.8 Data definitions and scope
	416-1	Assessment of the health and safety impacts of product and service categories	See section 2 Our strategic focus See section 3.4 Our commitment to Quality See section 6.5 Compliance risks All significant products are assessed in terms of Health and Safety Impact during the design phase as a part of our EcoDesign procedures, but also during our sourcing phase. For more information on our EcoDesign refer to See section 3.3.1 Green Innovation. For more information on our sourcing please refer to See section 13.3.9 Supplier indicators.
	416-2	Incidents of non-compliance concerning the health and safety impacts of products and services	As defined by GRI, no incidents of non-compliance related related to any type of court order took place in 2017. Information on current consumer product recalls can be found on www.recall.philips.com.
GRI 417: Mark	eting and Label	ing	
	417	Management approach disclosures	See section 13.1.4 Material topics and our focus See section 13.1.8 Data definitions and scope
	417-1	Requirements for product and service information and labeling	The type of product and service information provided on our products is based on local and/or regional requirements e.g. EU-CE safety marketing and performance markings based on on ErP directive. For all significant products certain kind of labelling is needed based on different regulations.
	417-2	Incidents of non-compliance concerning product and service information and labeling	As defined by GRI, no incidents of non-compliance related related to any type of court order took place in 2017.

Respons	sible supply chains		
GRI 204	: Procurement Prac	tices	
	204	Management approach disclosures	See section 13.1.4 Material topics and our focus See section 13.1.8 Data definitions and scope
	204-1	Percentage of materials used that are recycled input materials	See section 13.3.9 Supplier indicators - "Circular Procurement" See section 13.4.1 Circular Economy
GRI 308	: Supplier Environn	nental Assessment	
	308	Management approach disclosures	See section 3.3 Environmental performance - "Environmental impact"

			See section 13.1.4 Material topics and our focus See section 13.1.8 Data definitions and scope
	308-1	New suppliers that were screened using environmental criteria	See section 3.2.11 Supplier sustainability See section 13.1.5 Programs and targets See section 13.3.9 Supplier indicators
	308-2	Negative environmental impacts in the supply chain and actions taken	See section 3.3 Environmental performance - "Environmental impact" and "Results 2017" See section 3.2.11 Supplier sustainability See section 13.3.9 Supplier indicators
GRI 408: Cł	nild Labor		
	408	Management approach disclosures	See section 13.1.4 Material topics and our focus See section 13.1.8 Data definitions and scope
	408-1	Operations and suppliers at significant risk for incidents of child labor	See section 13.3.9 Supplier indicators
GRI 409: Fo	orced Or Compul	sory Labor	
	409	Management approach disclosures	See section 13.1.4 Material topics and our focus See section 13.1.8 Data definitions and scope
	409-1	Operations and suppliers at significant risk for incidents of forced or compulsory labor	See section 13.3.9 Supplier indicators
GRI 412. Hu	man Rights Asse		
GRI 412. Hu	412	Management approach disclosures	See section 3.2.7 Human Rights See section 13.1.4 Material topics and our focus See section 13.1.8 Data definitions and scope
	412-1	Operations that have been subject to human rights reviews or impact assessments	See section 3.2.7 Human Rights See section 13.3.9 Supplier indicators - "Responsible Sourcing of Minerals" General Business principles The total number and percentage of operations that have been subject to human rights reviews or impact assessments are monitored at local level. Philips considers this data on consolidated level not relevant.
	412-2	Employee training on human rights policies or procedures	See section 3.2.8 General Business Principles See section 13.3.6 General Business Principles See section 13.3.9 Supplier indicators - "Responsible Sourcing of Minerals" For all Philips businesses, guidance is applicable regarding employee training on human rights policies as part of the GBP. Total hours and percentage of employee training are managed and monitored at local level. Philips considers these data on consolidated level not relevant.
	412-3	Significant investment agreements and contracts that include human rights clauses or that underwent human rights screening	See section 3.2.8 General Business Principles See section 13.3.6 General Business Principles See section 13.3.9 Supplier indicators - "Responsible Sourcing of Minerals"
GRI 414: Su	pplier Social Ass	sessment	
	414	Management approach disclosures	See section 13.1.4 Material topics and our focus See section 13.1.8 Data definitions and scope
	414-1	Total weight of waste by type and disposal method	See section 3.2.11 Supplier sustainability See section 13 Sustainability statements
	414-2	Total number and volume of significant spills	See section 3.2.11 Supplier sustainability See section 13 Sustainability statements See section 13.3.9 Supplier indicators
Business et	hics and general	l business principles	
GRI 205: Ar	nti-Corruption		
	205	Management approach disclosures	See section 3.2.8 General Business Principles See section 13.1.4 Material topics and our focus See section 13.1.8 Data definitions and scope
	205-1	Operations assessed for risks related to corruption	See section 6.1 Our approach to risk management See section 6.5 Compliance risks See section 13.3.6 General Business Principles
	205-2	Communication and training about anti- corruption policies and procedures	See section 3.2.8 General Business Principles
	205-3	Confirmed incidents of corruption and actions taken	See section 13.3.6 General Business Principles
GRI 206: Ar	nti-Competitive	Behavior	
	206	Management approach disclosures	See section 13.1.4 Material topics and our focus See section 13.1.8 Data definitions and scope
	206-1	Legal actions for anti-competitive behavior, anti-trust, and monopoly practices	See section 6.5 Compliance risks See section 13.3.6 General Business Principles
GRI 406: Na	on-Discriminatio		
	406	Management approach disclosures	See section 13.1.4 Material topics and our focus See section 13.1.8 Data definitions and scope
	406-1	Incidents of discrimination and corrective	See section 13.3.6 General Business Principles See section 13.3.9 Supplier indicators
		actions taken	See Section 15.5.5 Supplier indicators
GRI 419: So	cioeconomic Co		

419-1	Non-compliance with laws and regulations in the social and economic area	See section 11.9.24 Contingent assets and liabilities
Energy efficiency		
GRI 302: Energy		
302	Management approach disclosures	See section 13.1.9 Sustainability governance See section 13.1.4 Material topics and our focus See section 13.1.8 Data definitions and scope
302-1	Energy consumption within the organization	See section 3.3.3 Sustainable Operations See section 13.1.8 Data definitions and scope See section 13.4.3 Sustainable Operations
302-2	Energy consumption outside of the organization	See section 13.3.9 Supplier indicators
302-3	Energy intensity	See section 3.3.3 Sustainable Operations See section 13.4.3 Sustainable Operations
302-4	Reduction of energy consumption	See section 3.3.3 Sustainable Operations See section 13.1.8 Data definitions and scope See section 13.4.3 Sustainable Operations
302-5	Reductions in energy requirements of products and services	See section 3.3.1 Green Innovation See section 3.3.2 Green Revenues See section 13 Sustainability statements

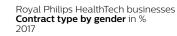
	profile disclosure	description	cross-reference
Climate chang	ge		
GRI 305: Emis	ssions		
	305	Management approach disclosures	See section 13.1.9 Sustainability governance See section 13.1.4 Material topics and our focus See section 13.1.8 Data definitions and scope
	305-1	Direct (Scope 1) GHG emissions	See section 3.3.3 Sustainable Operations See section 13.1.8 Data definitions and scope See section 13.4.3 Sustainable Operations
	305-2	Energy indirect (Scope 2) GHG emissions	See section 3.3.3 Sustainable Operations See section 13.1.8 Data definitions and scope See section 13.4.3 Sustainable Operations
	305-3	Other indirect (Scope 3) GHG emissions	See section 3.3.3 Sustainable Operations See section 13.1.8 Data definitions and scope See section 13.4.3 Sustainable Operations
	305-4	GHG emissions intensity	See section 3.3.3 Sustainable Operations See section 13.1.8 Data definitions and scope See section 13.4.3 Sustainable Operations
	305-5	Reduction of GHG emissions	See section 3.3.3 Sustainable Operations See section 13.1.8 Data definitions and scope See section 13.4.3 Sustainable Operations
	305-6	Emissions of ozone-depleting substances (ODS)	See section 13.4.3 Sustainable Operations
	305-7	Nitrogen oxides (NOX), sulfur oxides (SOX), and other significant air emissions	See section 3.3.3 Sustainable Operations See section 13.1.8 Data definitions and scope See section 13.4.3 Sustainable Operations
Patient safety	/		
GRI 416: Cust	omer Health an	d Safety	
	416	Management approach disclosures	See section 1 Message from the CEO See section 3.4 Our commitment to Quality See section 13.1.4 Material topics and our focus See section 13.1.8 Data definitions and scope
	416-1	Assessment of the health and safety impacts of product and service categories	See section 3.4 Our commitment to Quality See section 4.1.1 About Personal Health businesses See section 4.2.1 About Diagnosis & Treatment businesses See section 4.3.1 About Connected Care & Health Informatics businesses
	416-2	Incidents of non-compliance concerning the health and safety impacts of products and services	See section 6.1 Our approach to risk management See section 6.5 Compliance risks
Material topic	cs which Philips	s partially report according to GRI Standards	
Metrics beyor	nd financials		
GRI 203: Indir	ect Economic I	mpacts	
	203	Management approach disclosures	See section 3.3 Environmental performance - "Environmental impact" See section 13.1.9 Sustainability governance See section 13.1.4 Material topics and our focus See section 13.1.8 Data definitions and scope
	203-1	Infrastructure investments and services supported	See section 13.3.4 Building employability See section 13.3.5 The Philips Foundation The Philips Foundation website See section 13.3.8 Stakeholder Engagement

	profile disclosure	description	cross-reference
	203-2	Significant indirect economic impacts	See section 3.2.10 Working with stakeholders See section 3.3.2 Green Revenues See section 4.1.2 2017 business highlights See section 4.2.2 2017 business highlights See section 4.3.2 2017 business highlights See section 13.3.5 The Philips Foundation See section 13.3.8 Stakeholder Engagement
	Own indicator		See section 13.4.1 Circular Economy See section 3.2 Social performance See section 3.3 Environmental performance
Circular ecor	iomv		See section 13 Sustainability statements
	uents and Waste		
	306	Management approach disclosures	See section 13.1.4 Material topics and our focus See section 13.1.8 Data definitions and scope
	306-1	Water discharge by quality and destination	Philips is not a water-intensive company, so this indicator is not applicable for Philips.
	306-2	Waste by type and disposal method	See section 3.3.3 Sustainable Operations See section 13.4.3 Sustainable Operations See section 13.1.7 Comparability and completeness See section 14 Five-year overview
	306-3	Significant spills	See section 13.4.3 Sustainable Operations
	306-4	Transport of hazardous waste	See section 13.4.3 Sustainable Operations
	306-5	Water bodies affected by water discharges and/or runoff	Philips is not a water-intensive company, so this indicator is not applicable for Philips.
	Own indicator		See section 1 Message from the CEO See section 3.3.3 Sustainable Operations See section 13.3.9 Supplier indicators
Conflict mine	erals		
GRI 301: Mat		Management	Conception 1214 Material to airs and surf.
	301	Management approach disclosures	See section 13.1.4 Material topics and our focus See section 13.1.8 Data definitions and scope
	301-1	Materials used by weight or volume	See section Creating value for our stakeholders See section 3.3.1 Green Innovation See section 13.2.2 Green Revenues See section 13.4.1 Circular Economy See section 14 Five-year overview
	301-2	Recycled input materials used	See section 3.3.1 Green Innovation See section 3.3.2 Green Revenues See section 13.4.1 Circular Economy See section 14 Five-year overview
	301-3	Reclaimed products and their packaging materials	See section 3.3.1 Green Innovation See section 13.4.1 Circular Economy
	Own indicator		See section 13.3.9 Supplier indicators- "Responsible sourcing of minerals" & "Circular procurement"
	profile disclosure	description	cross-reference
Material top	ics which Philips	report according to own indicators	
Partnerships	and co-creation		
	Own indicator		See section 4.4.1 About HealthTech Other See section 13 Sustainability statements
Big data and	Privacy		
	Own indicator		See section 6.4 Operational risks See section 4.1.1 About Personal Health businesses See section 4.2.1 About Diagnosis & Treatment businesses See section 4.3.1 About Connected Care & Health Informatics businesses
Access to (qu	ality & affordab	le) care	
	Own indicator		See section 1 Message from the CEO See section 3.2 Social performance See section 4 Segment performance See section 4.2.1 About Diagnosis & Treatment businesses See section 4.3.1 About Connected Care & Health Informatics businesses
Healthy livin	-		
	Own indicator		See section 1 Message from the CEO See section 4 Segment performance See section 4.1.1 About Personal Health businesses See section 4.2.1 About Diagnosis & Treatment businesses

profile		
disclosure	description	cross-reference
		See section 4.3.1 About Connected Care & Health Informatics businesses
Aging population		
Own indicator		See section 1 Message from the CEO See section 4 Segment performance See section 4.1.1 About Personal Health businesses See section 4.2.1 About Diagnosis & Treatment businesses See section 4.3.1 About Connected Care & Health Informatics businesses
Sustainability development g	oals	
Own indicator		See section 2 Our strategic focus See section 3.2 Social performance See section 13.3.8 Stakeholder engagement

#### GRI 103: Management Approach

GRI 105: Mai	lagement Appr	Jach		
	103-1	Explanation of the material topic and its Boundary	See section 13.1.1 Tracking trends See section 13.1.2 Stakeholders See section 13.1.4 Material topics and our focus See section 13.1.6 Boundaries of sustainability reporting	
	103-2	The management approach and its components	See section 13.1.4 Material topics and our focus See section 13.1.5 Programs and targets See section 13.1.7 Comparability and completeness See section 13.1.8 Data definitions and scope See section 13.1.9 Sustainability governance	
	103-3	Evaluation of the management approach	See section 13.1.2 Stakeholders See section 13.1.9 Sustainability governance See section 13.1.10 External assurance See section 13.5 Assurance report of the independent auditor	



	Permanent	Temporary
Female	33.8	1.2
Male	63.6	1.4

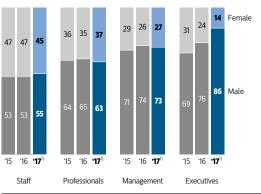
### Royal Philips HealthTech businesses Contract type by geography in % 2017\_\_\_

	Pemanent	Temporary
Western Europe	30.0	1.3
North America	30.1	0.0
Other mature geographies	4.4	0.3
Growth geographies	33.0	1.0

### Royal Philips HealthTech businesses Part-time by gender in % 2017

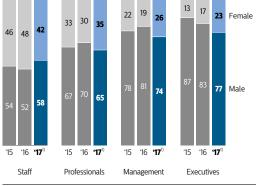
	Full-time	Part-time
Female	32.2	2.8
Male	63.5	1.6





<sup>1)</sup> Royal Philips HealthTech businesses

## Philips Group 2015 - 2017 46 48 42 33 30 35 22



<sup>1)</sup> Royal Philips HealthTech businesses